

3820 Series – Pressure Transmitter with 30V Switching

- Combines Continuous Output with Adjustable Set Point Switch
- FM and ATEX Approvals for Hazardous Locations
- ► Field Adjustable 5:1 Turndown
- ▶ Compact, 316 Stainless Steel, Hermetically Sealed Enclosure
- Stainless Steel Sensor, No O-Ring
- Dual Seal Approval
- Flush Mount Option Available

The 3820 Pressure Transmitter is a compact loop-powered (4-20 mA) transmitter, with a low power 1-5 VDC option also available. These are the same as our 3800 Series with the addition of an integrated 30V/120mA switch. The switch setpoint is specified at time of order for factory setting, yet may be also field adjusted using the Gems Calibration Kit (that will also adjust the zero and span points of the transmitter). 3820 Series Pressure Transmitters are suitable for hazardous locations and hostile environments, and are ideal for applications where dependable, continuous monitoring is required. A rugged construction makes cost of ownership low and they carry a three-year warranty.

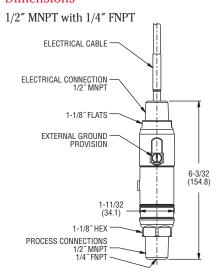
Specifications

<u></u>	0.140.000	
Pressure Range	0 to 10,000 psi	
Over Pressure	0 FORD	
0-100 psi	3x FSPR	
Up to 10,000 psi	2x FSPR	
Primary Switch Output		
Accuracy	±2% URL	
Туре	Normally Open Solid-State Relay	
Electrical Rating	30V, 120 mA	
Temperature Effect	±2% URL/100°F (38°C) @ -40°F to +176°F (-40°C to +80°C)	
Burst Pressure		
0-100 thru 0-250 psi	40x FSPR	
0-500 thru 0-1,000 psi	20x FSPR	
0-2,500 psi	10x FSPR	
0-5,000 psi	8x FSPR	
0-10,000 psi	4x FSPR	
Continuous Output		
Long Term Stability	≤±0.5% URL/year	
Accuracy	±0.25% URL (BFSL) Linearity, Hysteresis and Repeatability	
Response Time	≤5 ms	
Turndown	5:1 (2:1 for 100 psi range)	
Temperature Ranges		
Compensated	-40°F to +176°F (-40°C to +80°C)	
Ambient	-40°F to +176°F (-40°C to +80°C)	
Process	-40°F to +194°F (-40°C to +90°C)	
Storage	-40°F to +194°F (-40°C to +90°C)	
Electrical		
Supply Voltage	8-30 VDC	
Output	4-20 mA or 1-5 VDC (27 mW ± 5 mW @ 9 VDC)	
Loop Resistance	800 Ohms @ 24 VDC	
Circuit Protection	Reverse polarity and EMI/RFI protected	
Connection		
Conduit Size	1/2" MNPT	
Termination	18 AWG shielded cable, 6-feet (1.8 m)	
Mechanical Configuration		
Wetted Parts	17-4 PH Stainless Steel	
Enclosure	316 Stainless Steel (CF8M)	
Approvals	FM, ATEX, CE	
Weight	1.8 lbs. (0.8 kg)	

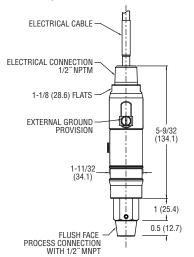




Dimensions



Flush Mount – 1/2" MNPT



Switch Operation

Window Mode (WM)

Switch is closed when the process pressure is within the user selected range (LO and HI set points), and open when the pressure is above or below the range.

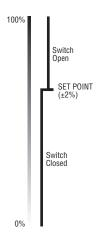
100% Switch Switch HI SET POINT $(\pm 2\%)$ Switch LO SET POINT SET POINT $(\pm 2\%)$ Switch Open Switch Open 0%

Close on Rise/Open on Fall (CR)

Switch is open when the process pressure is below the user selected set point and closed when the pressure is above that set point.

Open on Rise/Close on Fall (OR)

Switch is closed when the process pressure is below the user selected set point and open when the pressure is above that set point.



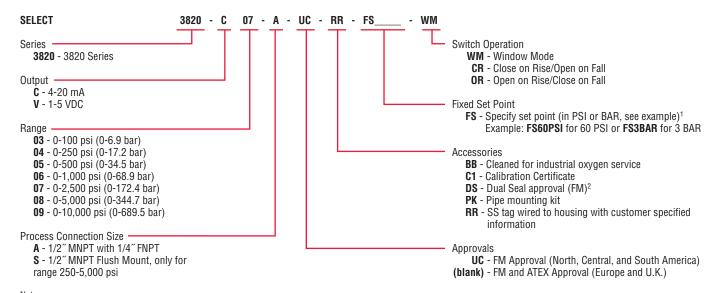
Agency Approvals

Approved*	Safety Method	Approval
FM (U.S. and Canada)	Explosion Proof Hazardous Locations	Class I, II, III; Division 1 Groups A-G; T5; Type 4X
	Non-incendive	Class I, II, III; Division 2 Groups A-G; T5; Type 4X
ATEX	Flameproof	II 2 G Ex d IIC T5 IP 66

Product holds a Canadian Registration Number (CRN) in all provinces.

How to Order

Use the **bold** characters from the chart below to construct a product code.



- Set Point must be within your Pressure Range.
- 2. Dual Seal version is not hermetically sealed.

For field adjustability, a Calibration Kit is required. Calibration Kit includes hardware and software. Contact Gems for additional information. P/N 9231503