

ELS-1150 Series Features Best Performance-to-Size Ratio

The ELS-1150 electro-optic level switches maintain the top-performing environmental capabilities of their larger family members while featuring an overall size that is 50% smaller. At just 1.38″ long, ELS-1150 represents the smallest electro-optic level sensor in its performance class, and by far the most economical. ELS-1150 switches utilize a strong, glass prism fused to a carbon steel or stainless steal housing to easily monitor vessels pressurized up to 2500 PSI. Their compact package size makes them the ideal candidate for monitoring the small, pressurized vessels found in HVAC, refrigeration and hydraulic applications. They are most commonly used for low, high and intermediate level detection.

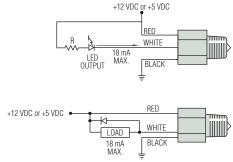
A stainless steel version, the ELS-1150SS, is excellent for applications requiring corrosion resistance. Industry's only stainless steel electro-optic sensor offers greater compatability and is ideal for acids, solvents, and dielectric water applications.

Specifications

Specifications.			
Mounting	1/2" NPT, 3/4"-16 Straight Thread		
Materials			
Housing	Nickel-Plated Carbon Steel or Stainless Steel		
Prism	Fused Glass		
Operating Pressure	0 to 2500 PSI, Maximum		
Operating Temperature*	-40°F to +212°F (-40°C to +100°C)		
Current Consumption	~45 mA		
Output	Open Collector Output, 18 mA Sink, Max.		
Electrical Termination	22 AWG, Polymeric, 12" to 14" Extended Lead Wires		
Repeatability	±1 mm		
Approvals**	CE, UL File No. E108913, CUL		

^{*} These switches are not for use in freezing liquid or steam/high condensation environments. For higher temperature versions up to 257°F (125°C), and for other alternate requirements, contact Gems factory.

Wiring Diagrams - Typical



Note: Inductive loads must be diode suppressed.

How To Order

Specify Part Number based on Input Power/ Output Condition and material required.

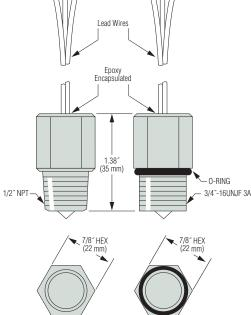
Input Power	Probe Condition at Current Sink	Nickel-Plated Steel Housing		Stainless Steel Housing
		1/2" NPT Mounting	3/4" – 16 Straight Thread	1/2" NPT Mounting
5 VDC	Wet	194469 🗲	195201	205486
	Dry	194470 🗲	195202	205487
12 VDC	Wet	194471 🗲	195203	205490
	Dry	194472 🗲	195204	205495



Dimensions

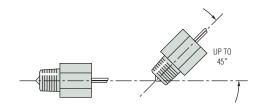
1/2" NPT Mounting

3/4" - 16 Straight
Thread Mounting



Mounting Attitude

These units must be mounted horizontally or up to 45° from horizontal only.



Extended Power and Switching Capabilities of 12 VDC Models with Gems.

Converts TTL output signal to 5 Amp relay output. Available as open circuit board or mounted in a NEMA 4X enclosure (pictured). See Page A-31.



^{**} Carbon Steel model only.